Low energy hits in 2006

David Ward

*A few thoughts about the 2006 data.

Focussing on the issue of the excess number of hits (largely low energy) seen in data at higher energies.
Also an issue for 2007.

 n.b. related work has been reported by François Morisseau.





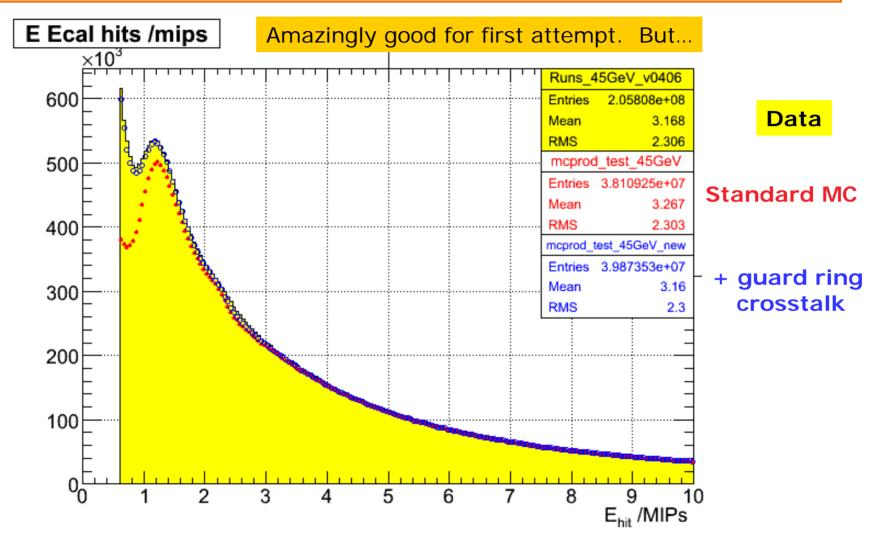
Low energy hits in 2006

- Still worrying about the excess of low energy hits seen in data compared to MC.
 - Statement in the ECAL technical paper that in square events "about 1% of the guard ring energy is propagated into each border pixel (double in corner cells)"
 - Does this provide a means to simulate the effect?
- Tried a very naïve implementation:
 - Sum (all three is this sensible?) guard ring hit energies for each wafer
 - Allocate 1% of this energy to each peripheral cell; 2% in the case of corner cells.
- Test at 45 GeV, where square event rates are greatest.





Hit energies

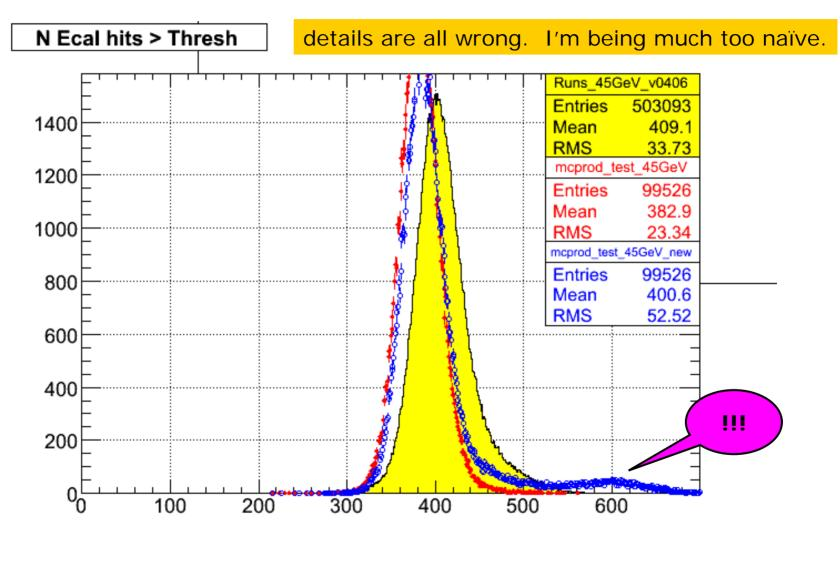


Calice Manchester 9/09/08

David Ward

UNIVERSITY OF CAMBRIDGE

Number of hits

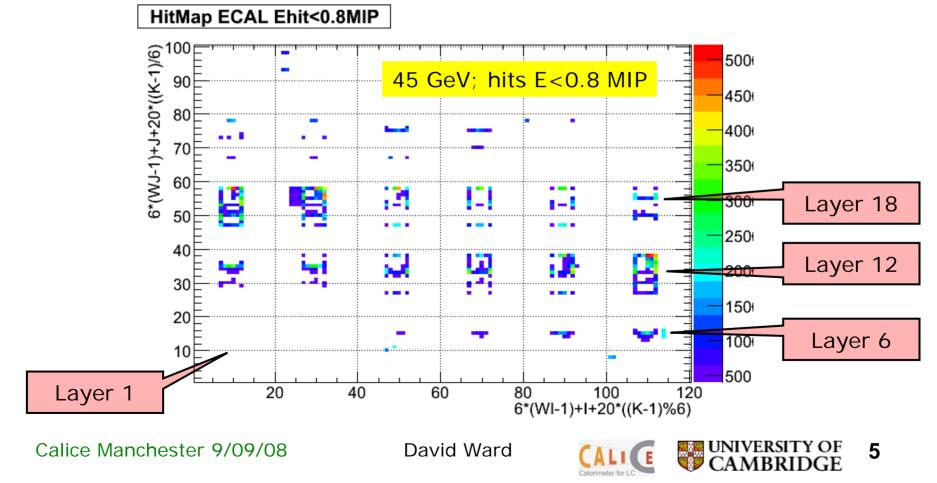


Calice Manchester 9/09/08



Method

- ✤ Form a "hit map", i.e. number of hits per cell.
- Compare data and MC subtract normalised MC from data.
- Reveals location and frequency of noisy cells. A lot of structure!



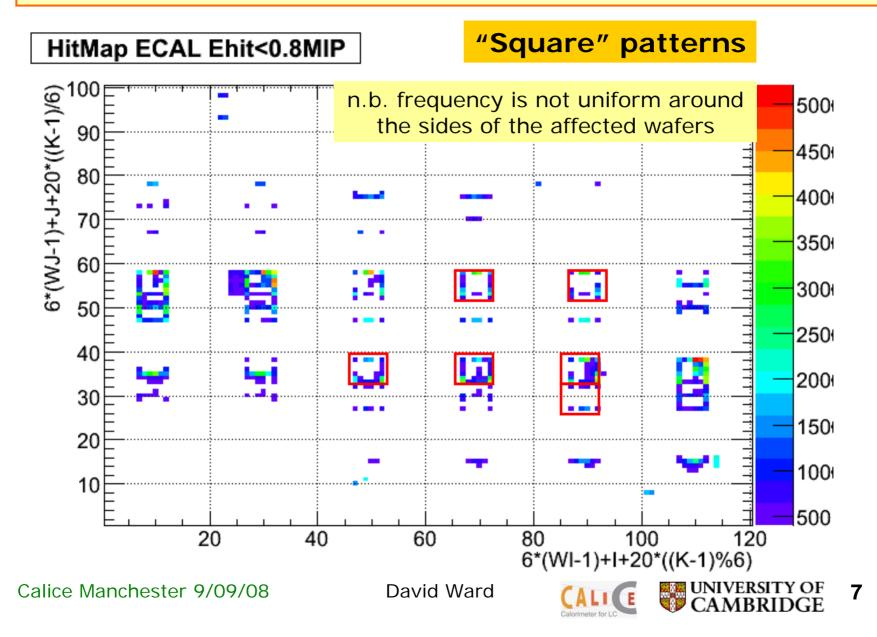
Data-MC Hitmap; 45 GeV; Ehit<0.8MIP

HitMap ECAL Ehit<0.8MIP Noise. Simulated by Anne-Marie's code 6*(WJ-1)+J+20*((K-1)/6) 6*(WI-1)+I+20*((K-1)%6) UNIVERSITY OF CAMBRIDGE

Calice Manchester 9/09/08

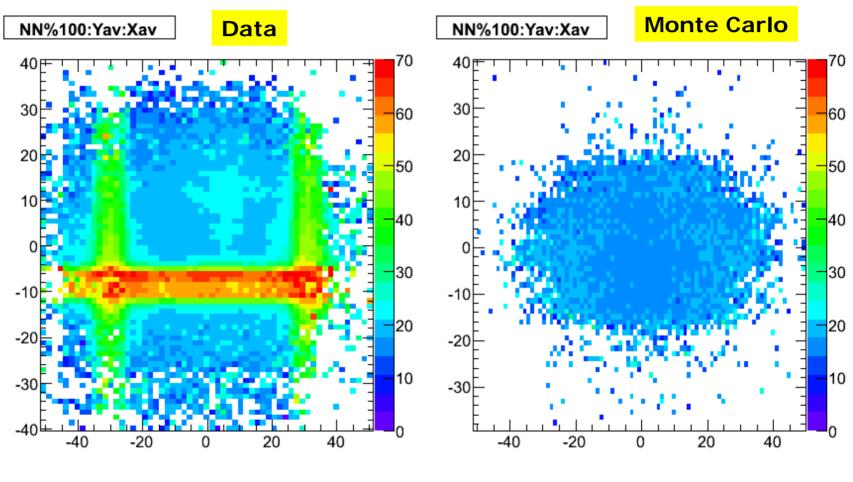
David Ward

Data-MC Hitmap; 45 GeV; Ehit<0.8MIP



Square patterns

Excess of ~8 hits/event @ 45 GeV. Clearly associated with crosstalk from guard rings.



Calice Manchester 9/09/08

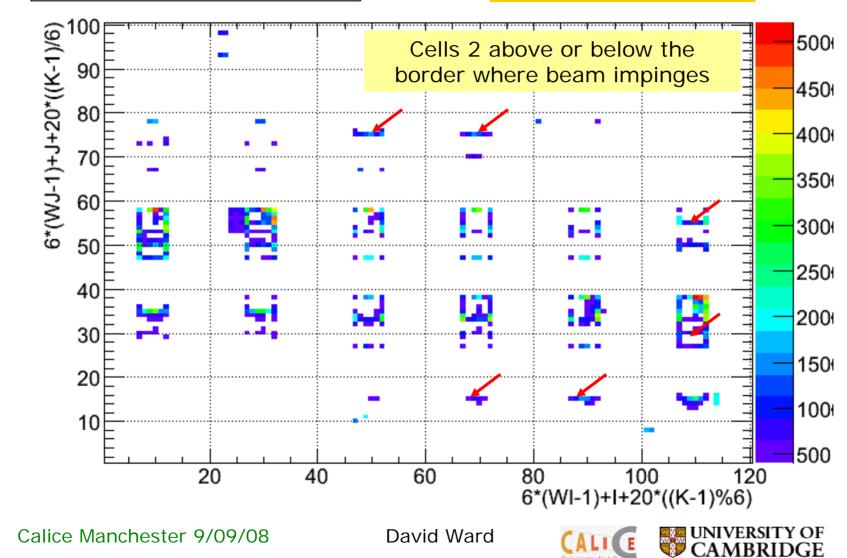
David Ward



Data-MC Hitmap; 45 GeV; Ehit<0.8MIP

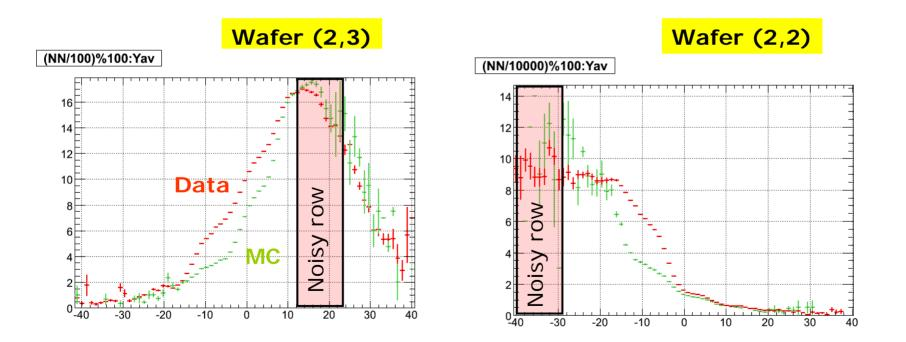
HitMap ECAL Ehit<0.8MIP

Horizontal Rows



Horizontal rows

Excess ~3.4 hits/event @ 45 GeV (wafer (2,3) layers 5-8, 18,21,22) Excess ~0.75 hits/event @ 45 GeV (wafer (2,2) layers 12-14, 18) Excess associated with beam impinging one or two pads below/above the offending row – suggests this is a crosstalk effect again.



Calice Manchester 9/09/08



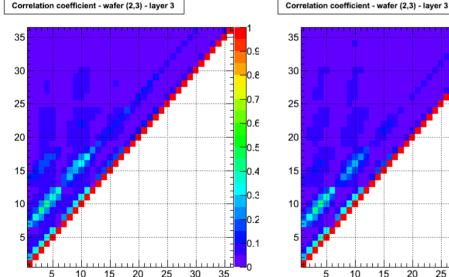
Correlation plots - method

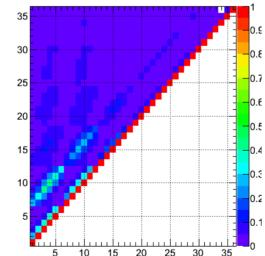
- Number correlations between ••• cells in wafer(2,3) (i.e. middle wafer in top row).
- Shower-related correlations * removed (hopefully) by subtracting MC from data.

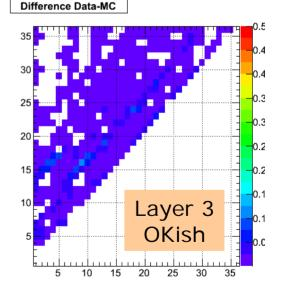
31	32	33	34	35	36	
25	26	27	28	29	30	
19	20	21	22	23	24	
13	14	15	16	17	18	
7	8	9	10	11	12	ľ
1	2	3	4	5	6	

Cell numbering scheme

11







Calice Manchester 9/09/08



Correlation plots

Correlation coefficient - wafer (2,3) - layer 8

9.0

8.0

0.7

0.6

0.5

0.4

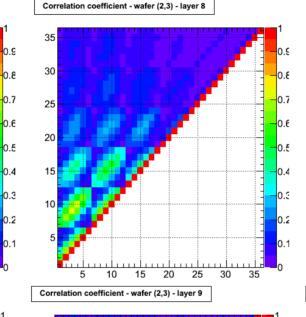
0.3

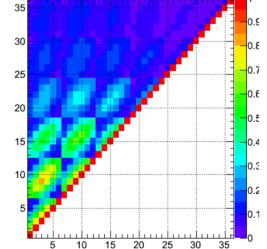
0.2

0.1

n

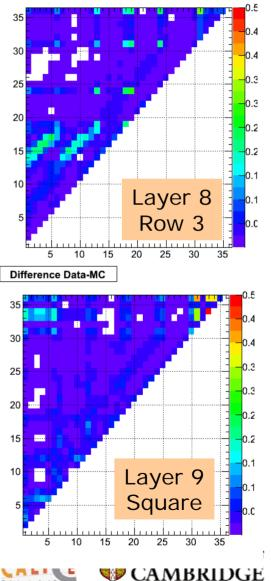
Correlation coefficient - wafer (2,3) - layer 9





Difference Data-MC

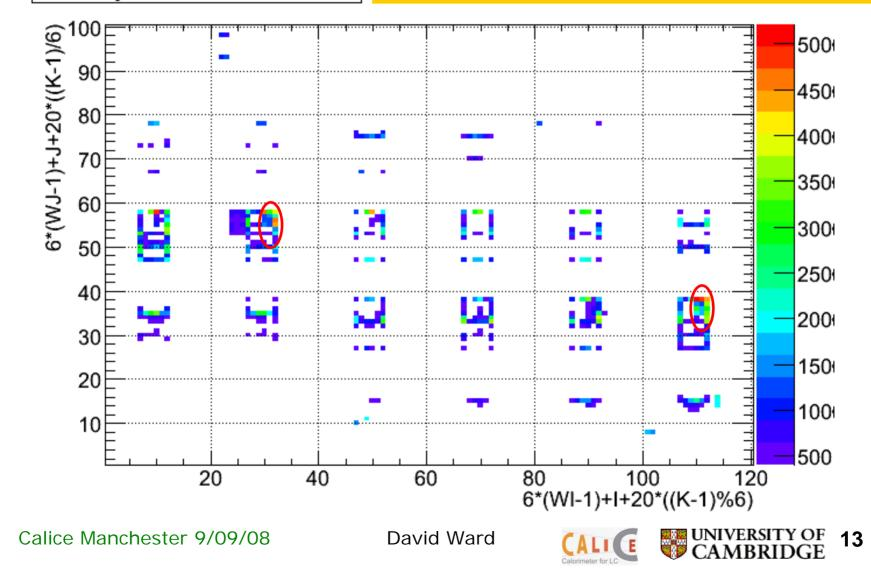
Calorimeter for LC



Data-MC Hitmap; 45 GeV; Ehit<0.8MIP

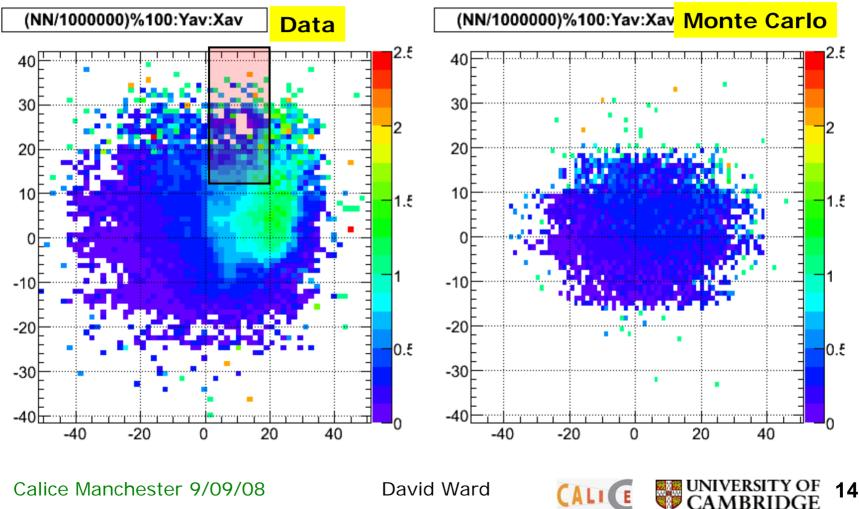
HitMap ECAL Ehit<0.8MIP

A couple of noisy quadrants of wafers



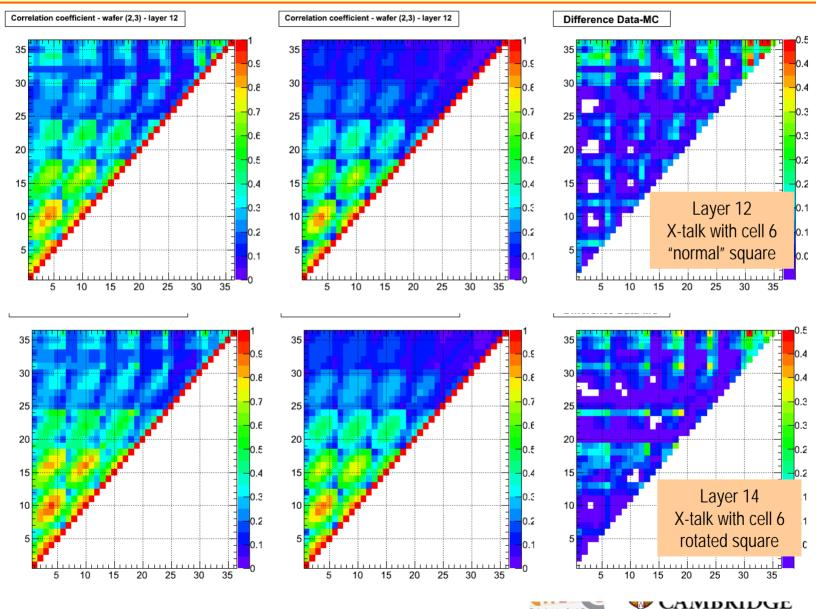
Noisy quadrants

Excess of ~0.25 hits/event @ 45 GeV. Beam tends to impact at lower right corner of wafer. Crosstalk?



Calice Manchester 9/09/08

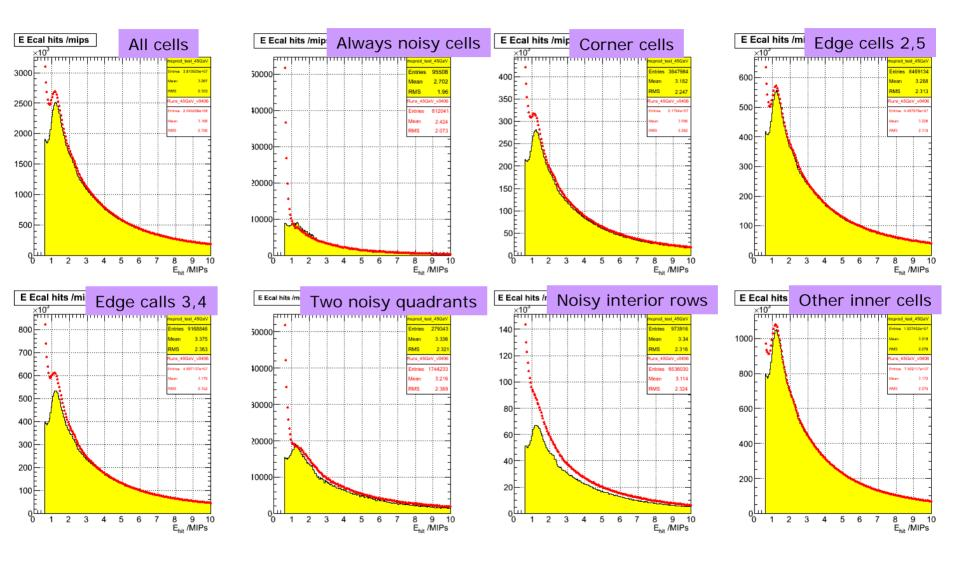
Correlation plots



Calorimeter for LC

С

Summary – hit energies for different cell categories

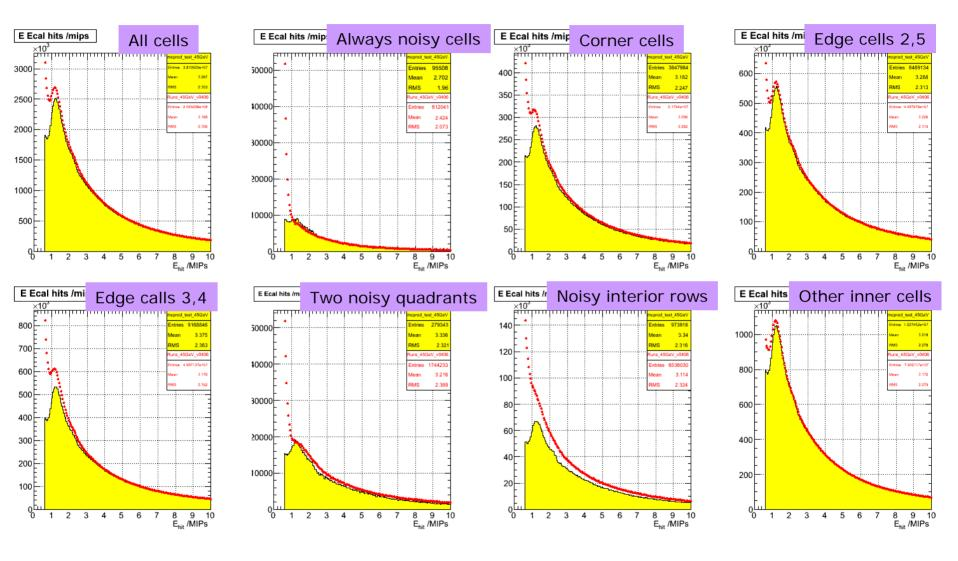


Calice Manchester 9/09/08

David Ward



Similarly at 30 GeV

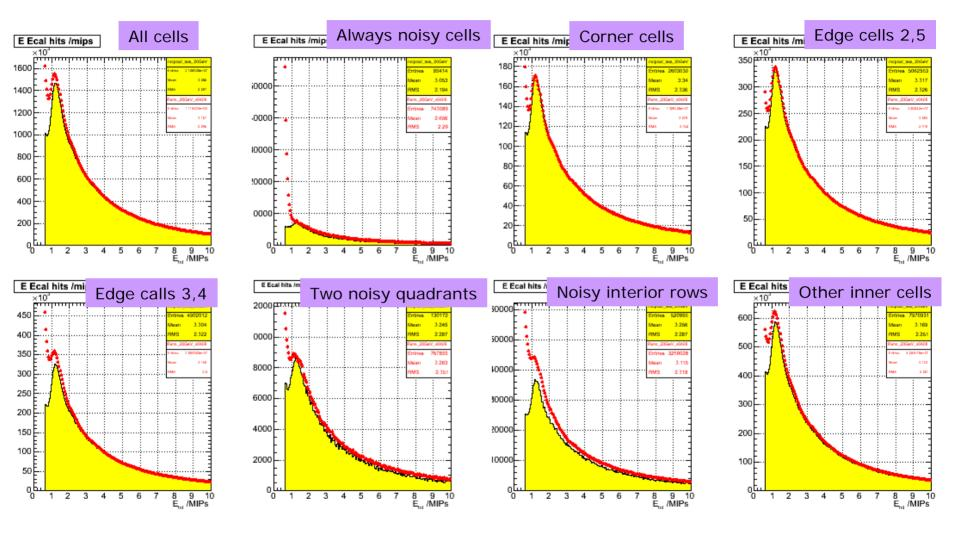


Calice Manchester 9/09/08

David Ward



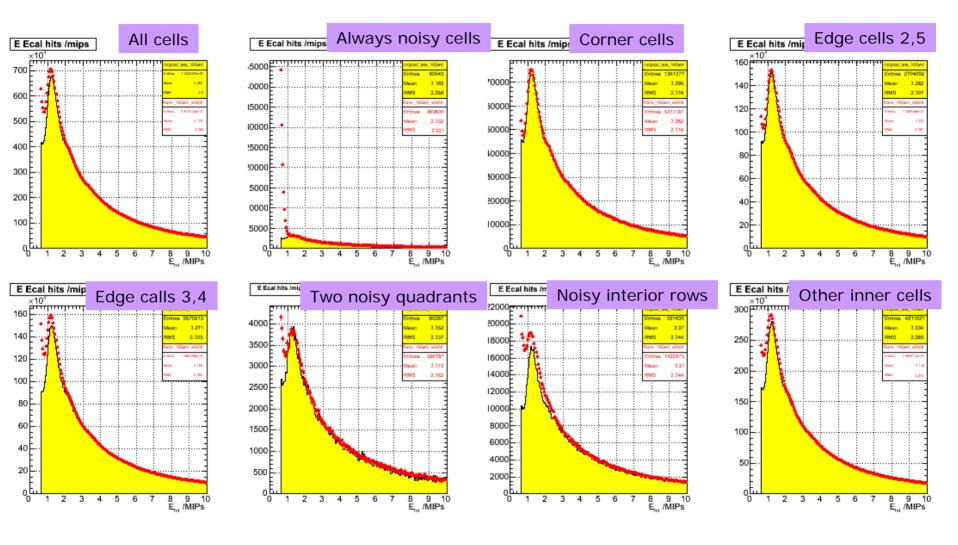
Similarly at 20 GeV



Calice Manchester 9/09/08



Similarly at 10 GeV



Calice Manchester 9/09/08



Low energy hits summary

- At least four contributions:
- Noisy cells (seen in pedestal events, muons, etc). These are more or less simulated by Anne-Marie's code.
- Correlated noise in edge cells (square events; cross-talk with guard rings).
 - Some possibility to make progress with simulating these. But the pattern of crosstalk is complicated.
- Rows in wafer interior exhibiting noise.
 - Seems to correlated with hits in edge row two cells away.
- ✤ A couple of noisy quarter pads.
 - Appear to be associated with hits in a corner cell (but not the immediately adjacent corner).
- Complicated (but desirable?) to simulate this.



Spare slides

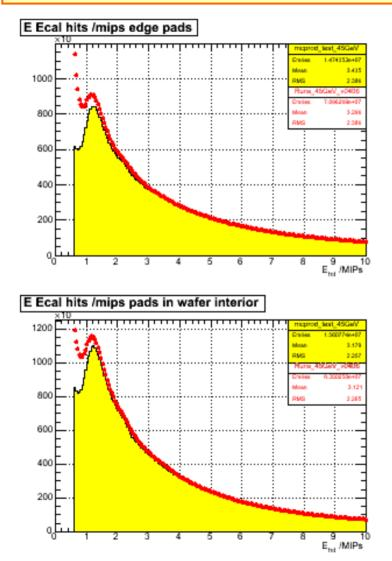
Showing dependence on beam energy, and on hit energy.

Calice Manchester 9/09/08

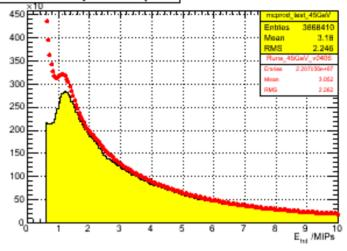




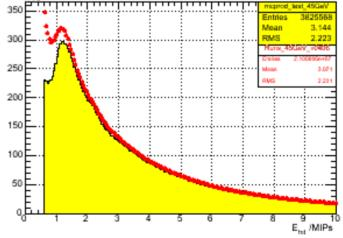
Different pad types



E Ecal hits /mips corner pads



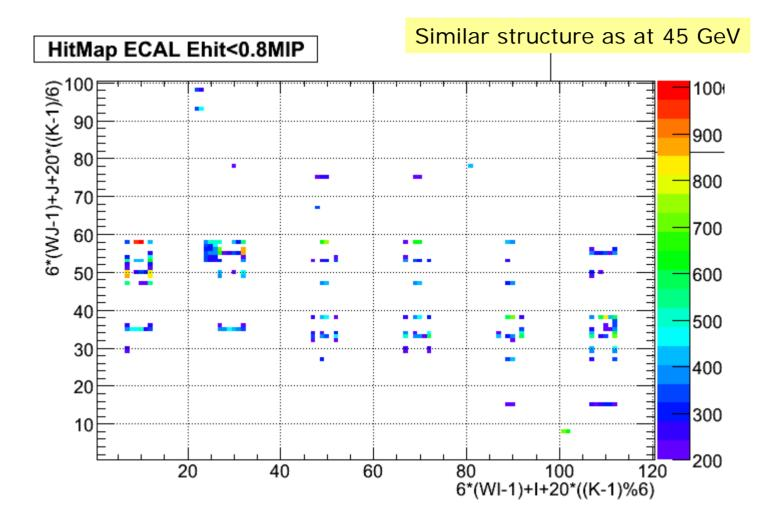
E Ecal hits /mips pads in wafer heart



Calice Manchester 9/09/08



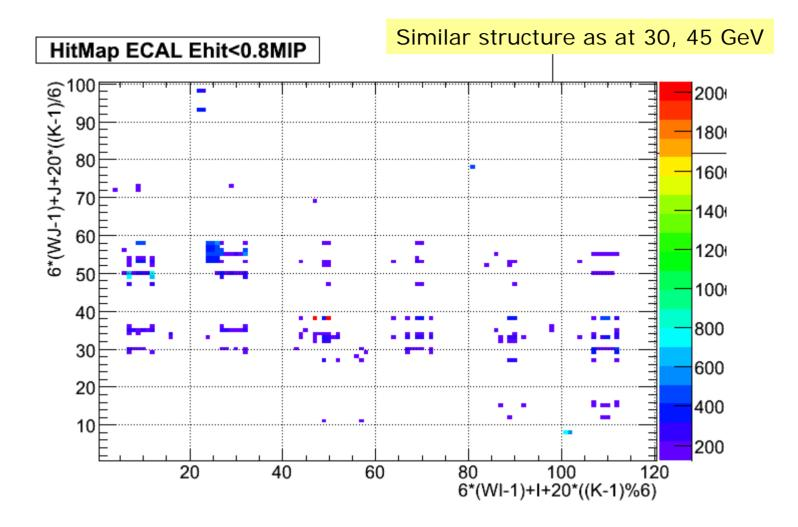
Data-MC Hitmap; 30 GeV; Ehit<0.8MIP



Calice Manchester 9/09/08



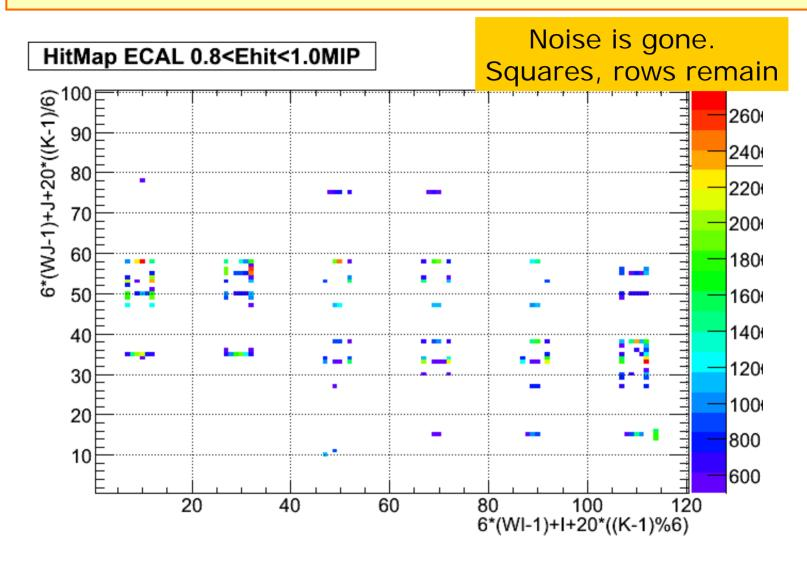
Data-MC Hitmap; 20 GeV; Ehit<0.8MIP



Calice Manchester 9/09/08



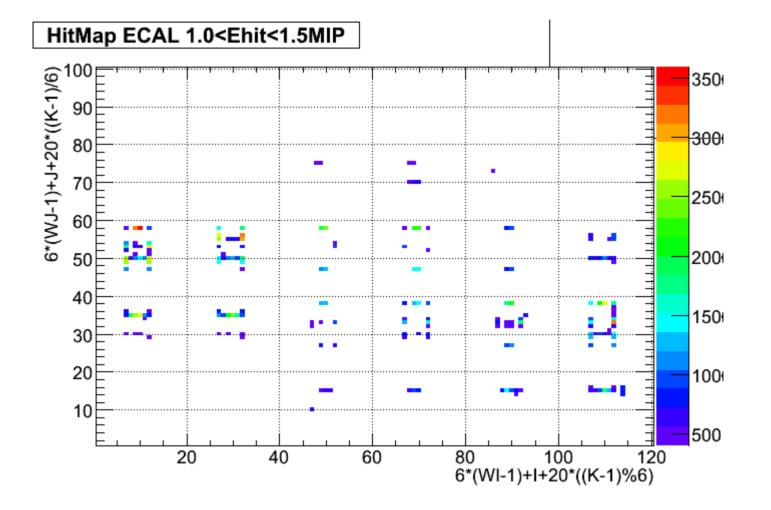
Data-MC Hitmap; 45 GeV; 0.8<Ehit<1.0MIP



Calice Manchester 9/09/08



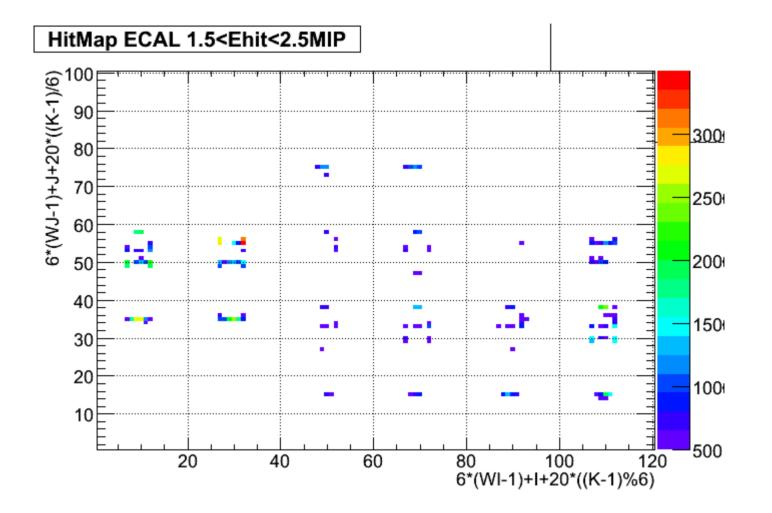
Data-MC Hitmap; 45 GeV; 1.0<Ehit<1.5MIP



Calice Manchester 9/09/08



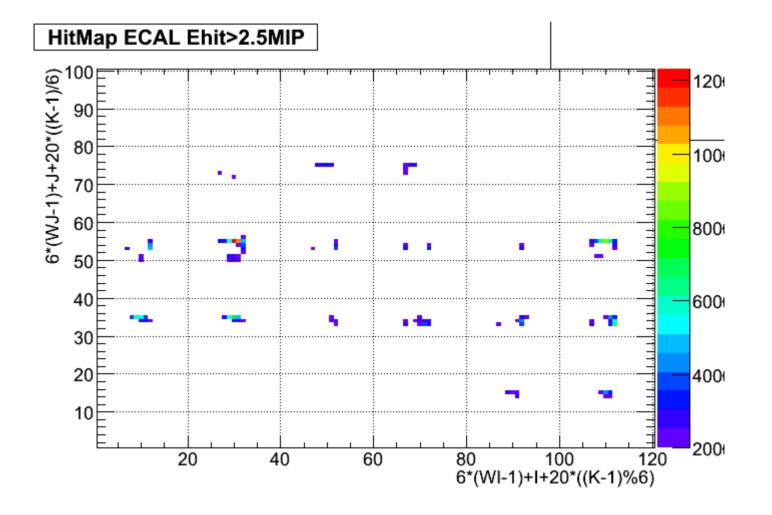
Data-MC Hitmap; 45 GeV; 1.5<Ehit<2.5MIP



Calice Manchester 9/09/08



Data-MC Hitmap; 45 GeV; Ehit>2.5MIP



Calice Manchester 9/09/08

