Advanced design (incl. size) of Endplate and Module

Anyway, that is the assigned title.

I gave a talk, November 2008, at the LCWS, University of Illinois – Chicago, regarding plans to study the design of a low-material endplate.

There has been no progress since then; funding became available September 15 (1 week ago).

In this talk, I will review those plans, and give an update on the funding level.



(From November 2008)

In discussing a "next endplate" we could be looking at 3 time frames:

- revision of the current endplate, could be used with the current field cage and modules, to be built in a ~ 2 years,
- an endplate that would be used on LP2, something which would allow investigation of lighter construction but would be at a much smaller size, and therefore not address all issues,
- 3) an endplate that would be direct R&D for the ILD TPC.

Technologies: and personal opinions

thinning the aluminum (1) all beryllium (1, 2), not (3) because the "forging" is prohibitive composites (2?,3), not (1) because the cost is not supported hybrid of composites with metal (1, 2, 3) space-frame construction (2, 3)



The current LP, machined aluminum

bare endplate ...


 $\rho = 18750g/5000 \text{ cm}^2$ = 3.75 g/cm²

Effective thickness: 1.4 cm Aluminum

loaded endplate ... 80 lbs

- $\rho = 36000 g/5000 cm^2$
 - $= 7.2g/cm^{2}$

Effective thickness: 2.6 cm (1 inch) aluminum



2.6cm of aluminum is 29% X_o ; goal is 15%.



Next few slides:

describe the some of the technology options that are currently interesting because they fit into the funded project descriptions.


thinning the aluminum (1) hybrid of composites with metal (1, 2, 3)

These can be done on the same device. I have funding to develop an endplate with this technology for LP1. This prototype is useful in examining technology for ILD.

composites (2?,3), not (1) because the cost is not supported space-frame construction (2, 3)

I have funding to do a design study.






Flange area can be thinned and pockets of material removed



hybrid composite/aluminum (on the mullions)





The process (for the hybrid aluminum/composite)

The outline at right shows the current "mullion".

multi-stage fabrication...

Start with aluminum shape, oversize, with cut-out.

Add temporary mold. Fill with fiberglass.

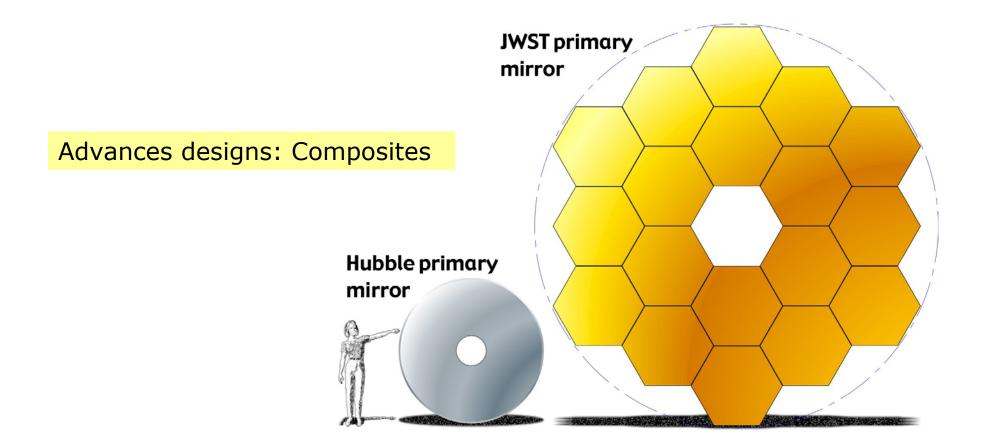
Cut to final shape.

The resulting endplate meets ILD TPC material goals.

The FY2008 US LCDRD supplementary funding is specifically to build a 2nd generation LP1 endplate. This is how the project was described in November 2007.

As described below, this prototype also serves as a prototype for advanced designs for ILD TPC.






James Webb Space Telescope http://www.jwst.nasa.gov/backplane.html









Bonded structure: BackplaneStabilityTestArticle interferometric fringe the full size device

We could think of building a rigid bonded structure, attached to a relatively thin gas-seal and module support structure.



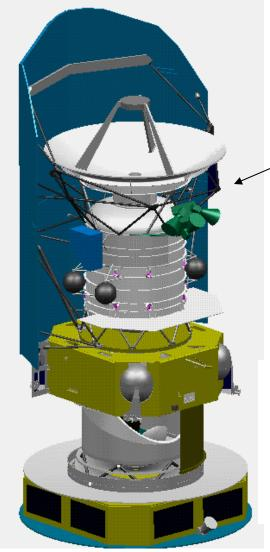


Advances designs: space-frame of adjustable struts



Plank Telescope http://www.rssd.esa.int/index.php?project=PLANCK&page=index Launch April 2009






The area of the space-frame.

Note: these are individual adjustable struts.

The precision comes from adjusting the struts.






D. Peterson – LCTPC collaboration meeting, DESY, 21-22-September-2009

11

Advances designs: space-frame, precision machined

Hershel Telescope to be launched with Plank



http://herschel.jpl.nasa.gov/ http://sci.esa.int/science-e/www/area/index.cfm?fareaid=16





This also has a space-frame. It appears to be a rigid object.

Note the little cones.



Cornell expects to continue endplate development. There are 2 small grants that will support this work.

1) FY2009 US LCDRD funds (3 years)

applied January 2009, review May 2009, given high priority by ILD awarded, notice 09-September-2009 75k\$ per year

A significant fraction is for support of people doing this work (doesn't go far). The principal activity is Computer Aided Design for the ILD TPC.

It includes a small amount of prototyping of small parts, "to understand properties of composite materials and assemblies, including the joints, which are used in the space-frame models."

Also pays for limited drafting professional/student support, travel.

The original proposal provided for significant prototyping which was removed in the final award.

2) FY2008 US LCDRD supplementary funds

applied October 2007, revised April 2008, action April 2009 contract received by Cornell (awarded) 16-September-2009 70k\$, ~/> 1/2 of which can be used for endplate development

This is specifically for an LP1, low material endplate. However, this prototype can be incorporated into the ILD study above.

