Discovering Colorons at the LHC

Chung Kao University of Oklahoma Norman Oklahoma

[†]Presented at the ALCPG11, Eugene, Oregon, March 21, 2011.

Monday, March 21, 2011

Discovering Colorons at Early Stage LHC Dicus, Kao, Nandi, Sayre (2010) and Sayre, Dicus, Kao, Nandi (2011)

A model with colorons and hyper-pions
 The production cross sections
 The Physics Background
 Discovery Potential at Early LHC
 Conclusions

A Model with Colorons and Hyper-Pions Dicus, Dutta, and Nandi (1995); <u>Dobrescu, Kong</u>, <u>Mahbubani</u> (2008); Kilic, Okui, and Sundrum (2008), Kilic, Schumann and Son (2009)

- In this model, we assume that there exists a new strong force (hypercolor, HC) which becomes confining at a higher energy than the strong QCD force: SU(N)_{HC} X SU(3)_C X SU(2) X U(1).
- Hyper-quarks will form spin-1 bound states that are hypercolor singlets but carry QCD color quantum numbers (octet). These hyper-gluons are the colorons.
- Analogous to the chiral symmetry breaking, this model will also produce relatively light scalars (hyper-pions) as pseudo-Goldstone bosons.

The Effective Lagrangian

- $N_{\rm HC} = 3$ for simplicity. *a* is a color index.
- $G_{\mu\nu}$ and q are gluon and quark fields.
- D_μ is the SM covariant derivative and g₃ the coupling constant of QCD.

Relevant Parameters

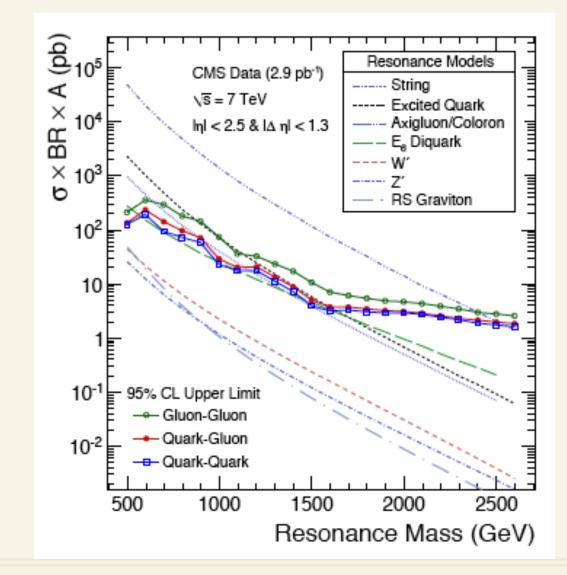
By analogy with the phenomenology of SM mesons,

- the ρ̃qq̄ coupling ε ≃ 0.2,
- the strongly induced $\tilde{\rho}\tilde{\pi}\tilde{\pi}$ coupling $g_{\tilde{\rho}\tilde{\pi}\tilde{\pi}} \simeq 6$,
- the $\tilde{\pi}$ decay constant $f_{\tilde{\pi}} \simeq f_{\pi} \times \frac{M_{\tilde{\rho}}}{M_{\sigma}}$,
- and the mass relation $M_{\tilde{\pi}} \simeq 0.3 \times M_{\tilde{\rho}}$.
- $\Gamma_{\tilde{\rho}} \simeq 0.19 \times M_{\tilde{\rho}}$, and $\Gamma_{\tilde{\pi}} \simeq 0.12 \alpha_s^2 \times M_{\tilde{\pi}}$.

Constraints from CDF and CMS Data CDF Collaboration (2008); CMS Collaboration (2010)

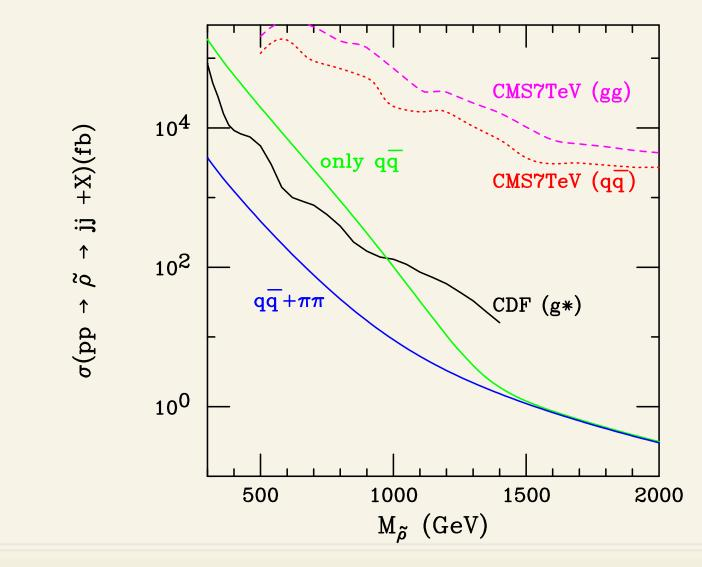
- Electroweak precision data provide important constraints on electroweak models beyond the SM.
- New strong interactions can still be consistent LEP and Tevatron Data.
- In this model, the hyper-pions couple sufficiently weakly to gluons.
- The hyper-rhos have only a small branching fraction to decay into two quarks or two gluons.

CMS Limits with 7 TeV CMS Collaboration (2010)



CMS and CDF Limits

 \sqrt{s} = 14 TeV



Production Cross Section

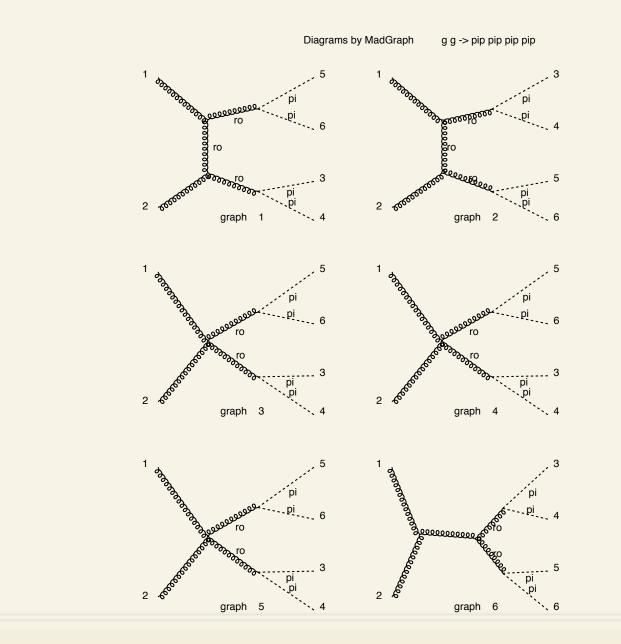
- In this model, the coloron decays predominantly to a pair of hyper-pions, which then each decay into a pair of gluons.
- Thus the dominant signal for resonant coloron production is a 4-jet decay chain.
- A new model has been added in MadGraph with new interactions and new particles to generate matrix elements squared for all processes.

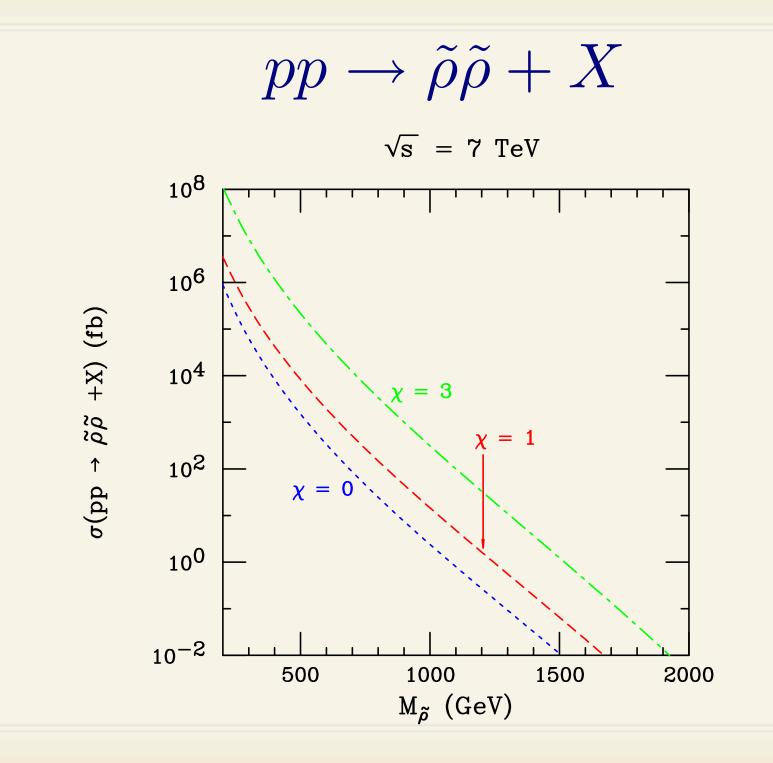
Production Cross Section

 \sim Signal: $pp \to \tilde{\rho}\tilde{\rho} \to 4\tilde{\pi} \to 8g + X$

- Cross sections of signal evaluated with analytical formulas are in good agreement with results from MadGraph.
- ∼ Dominant Physics Background: $pp \rightarrow 8g + X$ calculated with COMIX using Berends-Giele recursion relations, and checked with MadGraph for $gg \rightarrow 4g$

$gg \to \tilde{\rho}\tilde{\rho} \to 4\tilde{\pi} + X$





Monday, March 21, 2011

Effect of chi and Unitarity Y = chi - 1

$$\begin{split} \sum_{\text{pol}} |T|^2 &= \frac{Y^2(1-z^2)^2}{(1-\beta^2 z^2)^2} \frac{E^4}{M_{\tilde{\rho}}^4} \left[12 - 12Y + (5+z^2)Y^2 \right] \\ &+ \frac{Y^2(1-z^2)}{(1-\beta^2 z^2)^2} \frac{E^2}{M_{\tilde{\rho}}^2} \left[16(1+3z^2) - 2(11+18z^2)Y + (5+9z^2+3z^4)Y^2 \right] \\ &+ \frac{1}{(1-\beta^2 z^2)^2} \left[8 \left(16 + 3\frac{M_{\tilde{\rho}}^4}{E^4} \right) - 256Y + (160+16z^2+36z^4)Y^2 \\ &- (32+22z^2+24z^4)Y^3 + (2+5z^2+4z^4+2z^6)Y^4 \right] \\ &+ \frac{1}{1-\beta^2 z^2} \left[-6 \left(16 + 4\frac{M_{\tilde{\rho}}^2}{E^2} + \frac{M_{\tilde{\rho}}^4}{E^4} \right) + 140Y - (58+24z^2)Y^2 + 3(1+4z^2)Y^3 - z^4Y^4 \right] \\ &+ 28 + 6\frac{M_{\tilde{\rho}}^2}{E^2} - 3(1-\beta^2 z^2) - 16Y + 4Y^2 \end{split}$$

$$(4)$$

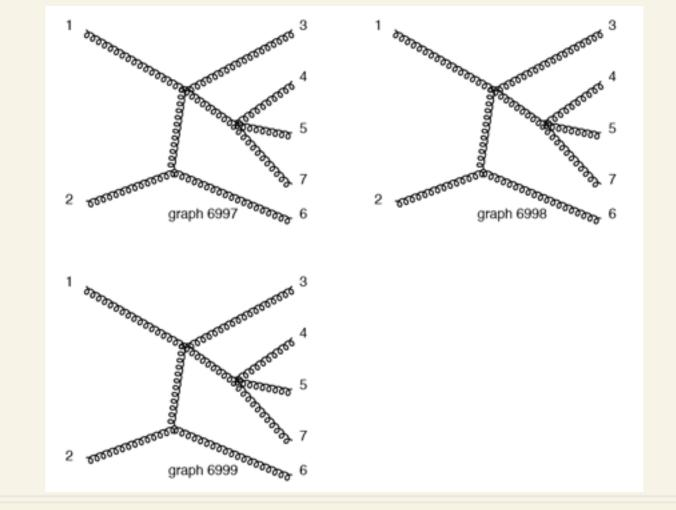
where E is the gluon energy, z is the cosine of the scattering angle, $\beta^2~=~1-M_{\tilde{\rho}}^2/E^2,$

The Physics Background

We compute the cross section of the dominant eight jet physics background with the matrix-element generator COMIX interfaced with the event generator SHERPA.

- The backgrounds included are, in the order of importance, $gq \rightarrow 7g1q, gg \rightarrow 8g, qq \rightarrow 6g2q$, and $gq \rightarrow 5g3q$.
- MadGraph employs Feynman diagrams. It can calculate matrix elements with at most 5 outgoing gluons from gluon fusion.
- We require that in each event, there should be eight jets with lower limits on their transverse momenta of $p_T(j_1, \dots, j_8) \geq 250, 200, 160, 120, 80, 60, 40, 20 \text{ GeV}$, a pseudo-rapidity for each jet of $|\eta(j)| < 2.5$, and angular separation for each pair of jets of $\Delta R = \sqrt{\Delta \phi^2 + \Delta \eta^2} > 0.5$.

Limitations of MadGraph Skipping 7245 6999, There are 6999 graphs Page 875



Recursion Relations in QCD Duhr, Hoche and Maltoni (2006)

- ✓ Berends and Giele [1988]
- ✓ Twistor: Witten [2004]
- Cachazo, Svrcek and Witten (CSW) [2004]

~	Britto,	Cachazo	and Feng	(BCF)	[2005]
---	---------	---------	----------	-------	--------

Γ	Final	BG		BCF		CSW	
	State	CO	CD	CO	CD	CO	CD
	2g	0.24	0.28	0.28	0.33	0.31	0.26
:	3g	0.45	0.48	0.42	0.51	0.57	0.55
4	4g	1.20	1.04	0.84	1.32	1.63	1.75
1	5g	3.78	2.69	2.59	7.26	5.95	5.96
	6g	14.2	7.19	11.9	59.1	27.8	30.6
	7g	58.5	23.7	73.6	646	146	195
1	8g	276	82.1	597	8690	919	1890
9	9g	1450	270	5900	127000	6310	29700
2	10g	7960	864	64000	-	48900	-

Discovery Potential at the Early LHC

We define the signal to be observable if the lower limit on the signal plus background is larger than the corresponding upper limit on the background, namely,

$$L(\sigma_s + \sigma_b) - N\sqrt{L(\sigma_s + \sigma_b)} > L\sigma_b + N\sqrt{L\sigma_b}$$

which corresponds to

$$\sigma_s > \frac{N^2}{L} \left[1 + 2\sqrt{L\sigma_b}/N \right] \,. \label{eq:sigma_s}$$

We take N = 2.5, which corresponds to a 5σ threshold in the limit $\sigma_s << \sigma_b$.

We employ a Poisson distribution for $N_B < 16$ and require that the probability for the background to fluctuate to this level is less than 2.85×10^{-7} .

Relative Mass Cuts

We have considered two types of mass cuts: (i) relative mass cuts and (ii) fixed mass cuts.

The relative mass cut requires that in each event there must be 8 jets, which can be arranged into 4 pairs of jets that have invariant mass within ΔM_{2j} of one another, and there must be distinct pairs of 4 jets that have invariant mass within ΔM_{4j} of each other.

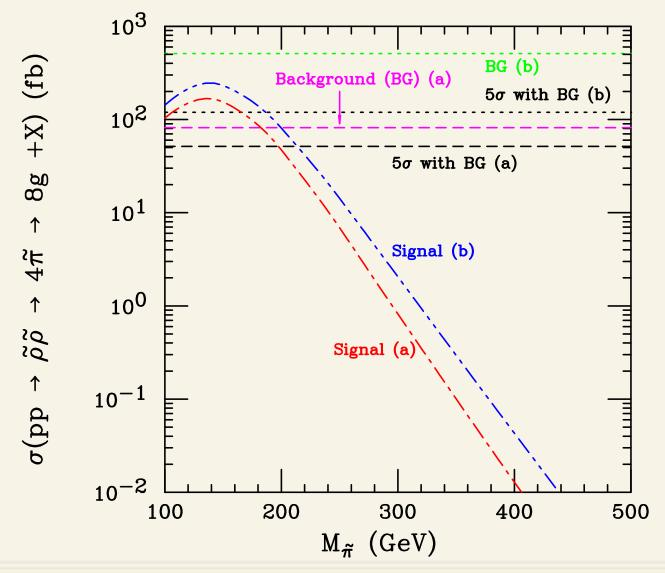
We have chosen

(a) $\Delta M_{2j} \leq 30$ GeV and $\Delta M_{4j} \leq 60$ GeV or

(b) $\Delta M_{2j} \leq 50$ GeV and $\Delta M_{4j} \leq 100$ GeV.

Relative Mass Cuts

 \sqrt{s} = 7 TeV



Fixed Mass Cuts

The fixed mass cut requires that in each event, there must be 8 jets with 4 pairs of jets that have invariant mass within $\pm \Delta M_{2j}$ centered at $M_{\tilde{\pi}}$, and there must be two groups of 4 jets that have invariant mass within a $\pm \Delta M_{4j}$ centered at $M_{\tilde{\rho}}$.

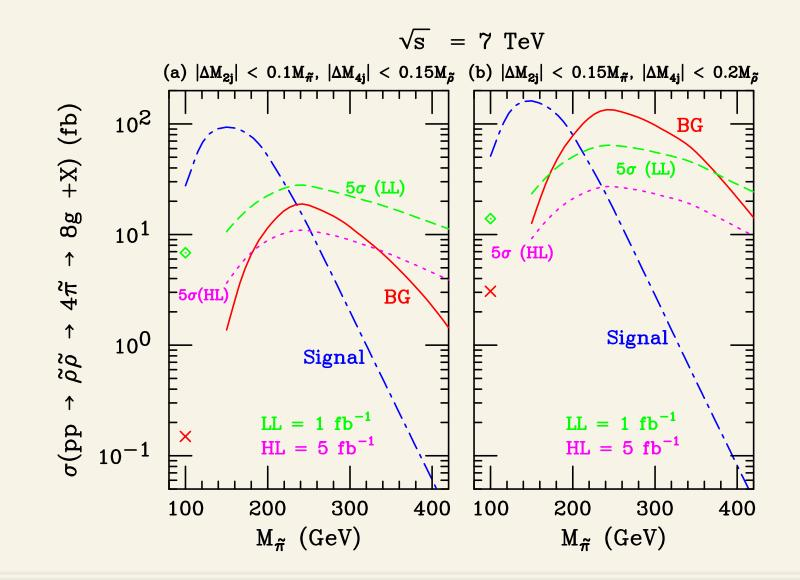
We have chosen

(a) $|M_{2j} - M_{\tilde{\pi}}| \le 0.10 M_{\tilde{\pi}}$ and $|M_{4j} - M_{\tilde{\rho}}| \le 0.15 M_{\tilde{\rho}}$ or

(b) $|M_{2j} - M_{\tilde{\pi}}| \le 0.15 M_{\tilde{\pi}}$ and $|M_{4j} - M_{\tilde{\rho}}| \le 0.20 M_{\tilde{\rho}}$.

The fixed mass cut has more power to discriminate against background.

Fixed Mass Cuts



Conclusions

Colorons and hyper-pions can be produced abundantly at the early stage of the LHC with a center of mass energy $\sqrt{s} = 7$ TeV.

- We give two types of mass cuts to reduce the background sufficiently to establish a 5σ signal as large as $M_{\tilde{\pi}} \lesssim 220 \text{ GeV} (M_{\tilde{\rho}} \lesssim 733 \text{ GeV}) \text{ for 1 fb}^{-1}, M_{\tilde{\pi}} \lesssim 250 \text{ GeV} (M_{\tilde{\rho}} \lesssim 833 \text{ GeV}) \text{ for 5 fb}^{-1}, \text{ or} M_{\tilde{\pi}} \lesssim 265 \text{ GeV} (M_{\tilde{\rho}} \lesssim 883 \text{ GeV}) \text{ for 10 fb}^{-1}.$
- Naturally, our estimates are subject to higher-order corrections which may be substantial in the case of the background.
- However, a factor of two increase in the background would only degrade our discovery limit by $\sim 20~{\rm GeV}.$